







City of Houston Build it Forward Harvey Recovery Situation and Pipeline Report #13 August 31, 2020



August 2020

Situation Report: August 2020

The City of Houston Homeowner Assistance Program (HoAP) helps homeowners affected by Hurricane Harvey repair and rebuild their damaged homes, or get reimbursed for work already completed. The program prioritizes low-and moderate-income homeowners, while serving Houstonians of all income levels. The Housing and Community Development Department (HCDD) administers the program for the City of Houston, through a sub-grant agreement with the Texas General Land Office (GLO)

The program launched in January 2019 with outreach to affected homeowners to encourage them to participate in the program. At the same time, the City was building capacity to repair and reconstruct homes and reimburse homeowners for repair expenses. The first homeowners were served in April 2019, with steady ramp up since then.

Single Family Current Status:

- Submitted Single-Family Files to GLO: 643
- HoAP Submitted Files: 405 (45 pending GLO approval)
- HbAP Submitted Files: 238 (17 pending GLO approval)

GLO Approved Single-Family Files: 581

- HoAP Approved Files: 360
- HbAP Approved Files: 221

Single-Family Households with Assistance in Process: 296

- Homeowners in contract closings/permitting/waiting NTPs: 86
- Recons Under Construction: 60
- Rehabs Under Construction: 11
- Approved homebuyers searching for home: 81

Total Single-Family Assisted: 285 (sum of numbers below -16 to account for 16 rehab/reimbursements)

- Recons Completed: 48
- Rehabs Completed: 31
- Reimbursement checks sent: 82
- HbAP closed: 140

Current Multifamily Status:

- 31 developments announced for \$335 million in funding and nearly \$1 billion in development cost
 - o 12 developments approved by Council, 10 of which are closed and 9 are under construction
 - 4 developments awaiting Council approval
 - o 15 developments announced and working through underwriting/legal documents

There may be a few changes to the announced 9% Tax Credit developments once the State finalizes its list

Public Services Status:

- 18 different contracts with nonprofits approved by Council for a total of \$15.2 million.

Overall Funding Status:

\$493 million (38.6% of total) with identified addresses/developments/nonprofits for funding currently under contract/LOI negotiations, underwriting or otherwise prepping for Council approval. \$168 million (13.1% of total) with Council Approved contracts





August 2020

Program Overview

The **first step in the process is a short survey** that all homeowners affected by Hurricane Harvey must complete. The purpose of the survey is to gather information about unmet housing needs.

A property is eligible for the HoAP program if:

- It is located outside of the floodway and has not experienced "repetitive losses" according to FEMA's National Flood Insurance Program.
- The homeowner lived in it as their primary residence at the time of Hurricane Harvey (August 25, 2017)
- It was damaged by Hurricane Harvey

Homeowners must also meet certain requirements:

- All applicants and household members over the age of 18 must be current on payments for child support
- Applicants must be the owner and pay property taxes on the property
- The homeowner must agree to remain in the home as their principal residence for the duration
 of the program and an additional compliance period, which depends on the amount of
 assistance granted.

Additional eligibility requirements depend on the program option selected.

Homeowners who qualify and are eligible for assistance can choose one of three solutions for repairing or rebuilding their home:

Solution 1 CITY MANAGED

- The City manages and completes the construction process.
- Homeowners do not select contractors or deal directly with the contractor.
- The City's contractors will repair or reconstruct damaged properties.
- Economy-grade materials/finishes only.
- Temporary relocation assistance.

Solution 2 HOMEOWNER MANAGED

- Homeowners manage repair or reconstruction work.
- Homeowners select contractors and deal directly with the contractor.
- The City provides advisory services and monitoring.
- Program provides funds for economy grade finishes only, but homeowners are allowed to pay the difference for higher grade materials/finishes.

Solution 3 REIMBURSEMENT

- Homeowners who have completed
- partial or full repairs before applying to the program may qualify for reimbursement of eligible expenses incurred before the application process or by December 31, 2020, whichever is sooner.
- Reimbursement may be combined with rehabilitation (not reconstruction) as completed in Solution 1 or Solution 2.
- Reimbursement may also be a stand-alone solution.





August 2020

Outreach: Summary as of August 31

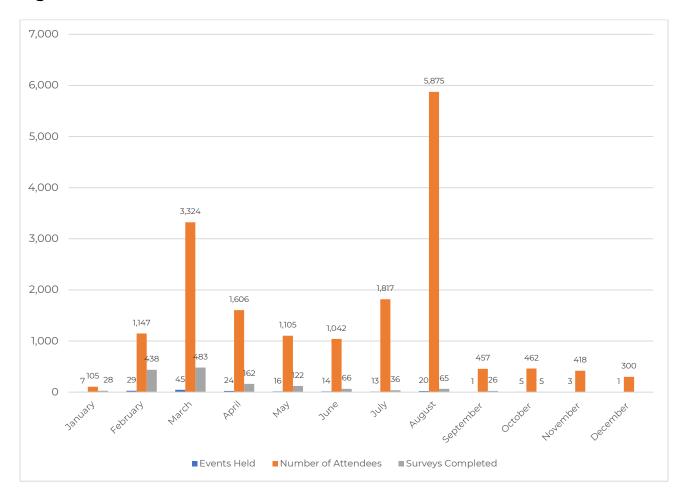
Hurricane Harvey was the 5th federally declared disaster in Houston in three years. Encouraging public trust in the recovery effort is a priority for the program. The program has invested significant resources in outreach to ensure that homeowners are aware of their program options.

- **72%** of survey respondents are low- and moderate-income, reflecting the program's outreach goals of reaching people who are usually left behind after a disaster.
- In August Customer Service Representatives took 773 inbound calls directly related to the Disaster Recovery Divisions, Homeowner Assistance Program (HoAP).
- In late January, HCDD's in-house outreach team distributed the second edition of the print newsletter to 92 community centers and 134 elementary schools. The newsletter is available at the end of this report. The total number of outreach events to date is 178. Events are expected to ramp up into 2020, beginning with a winter safety series for seniors in partnership with the Harris County Sheriff's Office. Any group interested in having disaster recovery information presented at a community event should contact LaTasha Smith at LaTasha.Smith@houstontx.gov
- The City conducted door-to-door canvassing across Houston from February to the end of August 2019. The goal of the canvass effort was to reach low- and moderate-income homeowners at home to encourage them to take the Harvey Recovery Survey. Canvass teams completed a total of 181,817 attempts to reach homeowners at their homes.
- There are four Housing Resource Centers located in each quadrant of the City. Residents can walk in or set up an appointment to get help completing their program applications. The Northeast Center remains the most active center. As of March 2020, a total of **14,341** walk-in meetings have been held at the Centers. In response to COVID-19, the City of Houston's HoAP Housing Resource Centers (HRCs) have suspended in-person consultations until further notice.
- From March to May 2019, HCDD conducted a paid marketing outreach effort that included advertising online, in social media and print ads, as well as radio spots. A summary of this outreach is available at Housing Committee presentation, slide 19-29.



August 2020

Figure 1: 2019 Outreach Events





Outreach team participating in and hosting external community events

Table 1: Homeowner Assistance Program Snapshot

Activity	As of August 31
Surveys Recorded for HoAP	
Total survey responses – all	21,156
programs	
Potential HoAP surveys	16,651
Priority 1	723
Priority 2	2,902
Priority 3	1,315
Priority 4	3,304
Priority 5	2,229
Priority 6	6,178
Non-HoAP surveys	8,049
Duplicate address	2,983
Outside program area	1,381
Floodway	423
Landlords	201
Renters	1,973
Homeowners but not primary resident	360
Tax Day storm 2016	20
DR-15	10
Interested in the buyout	698
program	
Households invited to complete	
an application	
Total number of invited applicants	10,110
Grant Awards	
Grant awards offered	271
HoAP funds obligated	\$33,269,121.84

Figure 2: Survey and Invitations to Apply (August 31)

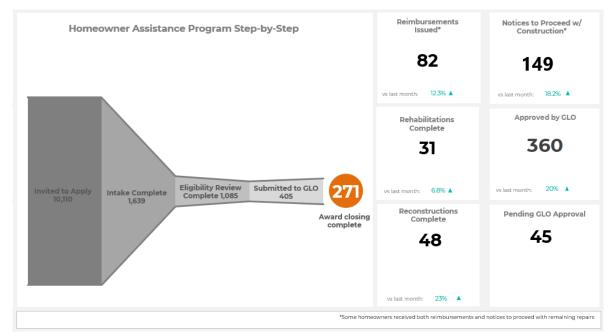
	Priority phase 1: 737
Pending invitation: 6,541	Priority phase 2: 2,954
Potential HoAP surveys: 16,651	Priority phase 3: 1,296
Invited to Apply: 10,110	Priority phase 4: 2,389
	Priority phase 5: 1,504
	Priority phase 6: 1,230

August 2020

Survey and Grant Award Progress

360 (+20%) applicants have been approved by the GLO. 149 homeowners have received a Notice to Proceed to construction and **82** have received a reimbursement check (some homeowners may receive a reimbursement check while also participating in the City-managed program option).

Figure 3: Progress toward Grant Award (9-1-20)



Invited to Apply: This category represents the most vulnerable residents and highest priorities from the survey respondents who have been invited to submit a complete application.

Intake Complete: This category represents the number of files that the City has received from the intake contractor, which are ready for review and eligibility determination. The difference between this category and the next category are the files that are waiting additional GLO-required documents from the applicant in order to complete the file. This number has dropped from last month due to files sent back to the intake contractor for further processing.

Eligibility Review Complete: This category represents the number of files that have been determined to be eligible per City, GLO and HUD standards. These files are now moving through inspections, environmental review and completion of the final scope of work with the builder and homeowner.

Reimbursements Issued: For homeowners who are reimbursement only, this is the final step in the process. Some homeowners receive both a reimbursement and additional repair, so they receive the reimbursement check immediately after the GLO issues the approval, and the home moves forward into construction for the remaining repairs.

Rehabilitations Complete: This category includes all homes that are through the repair only or reimbursement and repair process, with the homeowner having received the keys back to their home.

Reconstruction Complete: This category includes all homes that have been fully reconstructed with the homeowner having received the keys back to their new home.

Notices to Proceed w/ Construction: This category includes all homes that need repair or full reconstruction. The notice to proceed is to the builder, and involves the homeowner moving out of their home, the utilities being shut off, demolition if the home is to be reconstructed, and the full construction process.

Approved by the GLO: This category includes the number of homes out of the 405 submitted to the GLO that have received GLO approval. The next step for all homeowners is to sign the required contracts, regardless of whether they are receiving repair, reconstruction or reimbursement. Those that have signed the required contracts represents the 271 with Award Closing Complete.

Pending GLO Approval: This category includes those homes that have been submitted to the GLO, but have not yet received GLO approval.





August 2020

Snapshot: Harvey Homebuyer Assistance Program

For many Houstonians, owning a home is a dream – one that is often out of reach. Incomes in Houston have not risen as quickly as home prices, which means fewer people can afford to buy homes. In the wake of Hurricane Harvey, many families had to delay their plans to find a home or start all over.

Life plans shouldn't be put on hold because of the weather. Harvey Homebuyer Assistance Program provides up to \$30,000 in assistance to families who were in Houston at the time of Hurricane Harvey, who are either buying a first home or replacing a Harvey-damaged home.

As of August 221 (+17.5%) applicants have been approved by the GLO for eligibility. 140 (+3%) applicants have closed on their new homes.



Additional qualifications apply. Program subject to change and/or cancellation without notice.

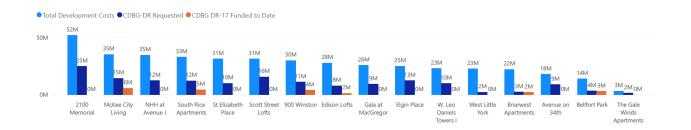
Learn more at - https://recovery.houstontx.gov/hbap/

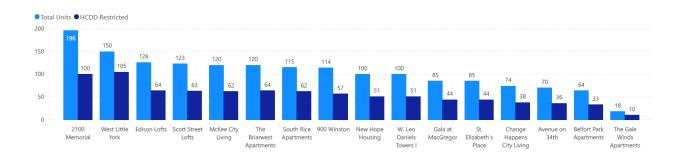
August 2020

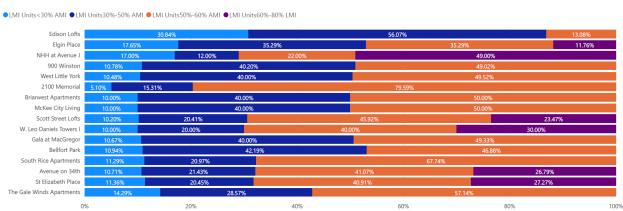
Snapshot: Multifamily Development

The first of three rounds of funding for multifamily development opened in February 2019 and closed April 12, 2019. Fifty-six applications were reviewed and 15 were selected for funding. The selected developments will create 1,604 apartments in Houston, the majority of which will be rented at guaranteed-affordable rates to qualified renters.

Figure 4: Award summary: Round 1, Harvey Multifamily Program







Funds for Harvey Recovery Programs are provided by the City of Houston and the Texas General Land Office through the U.S. Department of Housing and Urban Development's Community Development Block Grant Program. For more information visit https://recovery.houstontx.gov/multifamily-program/

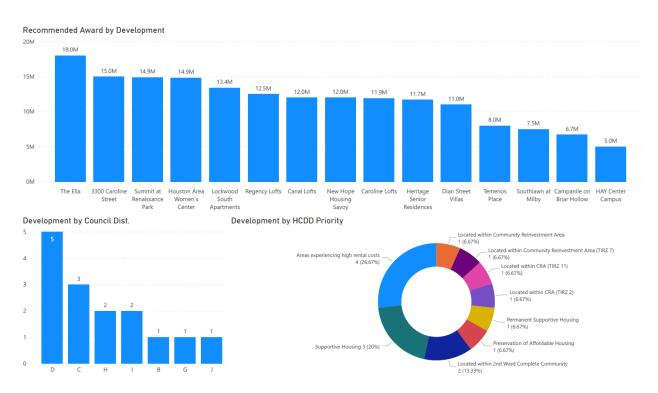


August 2020

Round 2 of the City's Harvey Multifamily Program includes \$174 million of investment that will create an additional 2,014 apartments.

The City of Houston Housing and Community Development Department is awarding \$174,450,000 towards 15 proposals to bring more affordable rental homes to Houston. The Harvey Multifamily Program, funded through a grant from the U.S. Department of Housing and Urban Development, seeks to replace or renovate rental homes lost or damaged during Hurricane Harvey. These 10 developments will produce 2,014 rental units which, combined with prior awards, will contribute over 3,618 new rental homes to Houston's housing supply.

Figure 5: Award summary: Round 2, Harvey Multifamily Program



Award amount is subject to revision during HCDD underwriting. There may be a few changes to the announced 9% Tax Credit developments once the state finalizes its list.



Figure 6: Survey Map

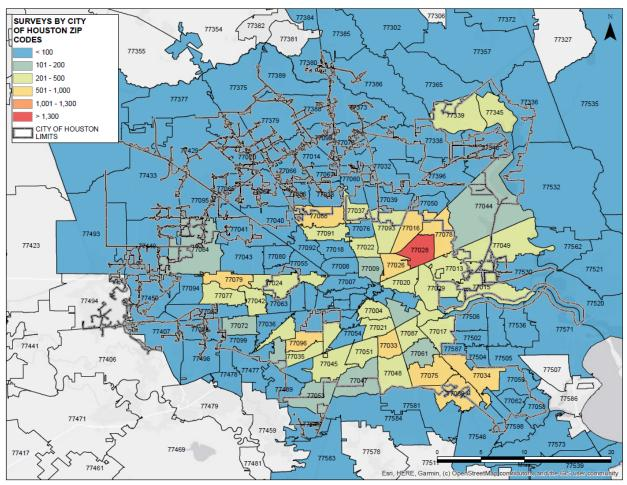
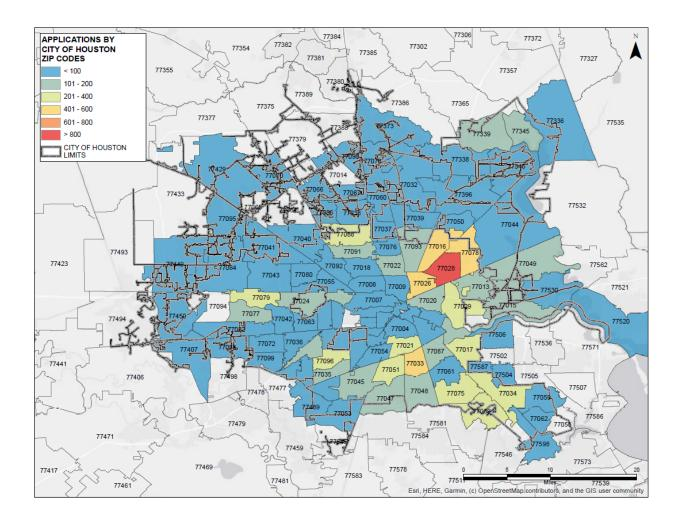




Figure 7: Application Invitation Map





Low- to Moderate-Income (LMI), Seniors, and People with Disabilities

Table 2: Survey Response: LMI, Seniors, and People with Disabilities

Activity	As of August 31
Total Recorded Surveys – HoAP	16,651
Low- to Moderate Income (LMI)	11,927
Surveys	
Below 30% AMI	5,113
31 – 50% AMI	3,559
51 – 80% AMI	3,255
Seniors Surveys	8,721
Below 30% AMI	3,250
31 – 50% AMI	2,075
51 – 80% AMI	1,549
81-120% AMI	747
More than 120% AMI	1,094
AMI to be determined	6
People with Disabilities Surveys	5,682
Below 30% AMI	2,711
31 – 50% AMI	1,440
51 – 80% AMI	867
81-120% AMI	335
More than 120% AMI	327
AMI to be determined	2





Figure 8: Survey Response by Income Category (August 31)

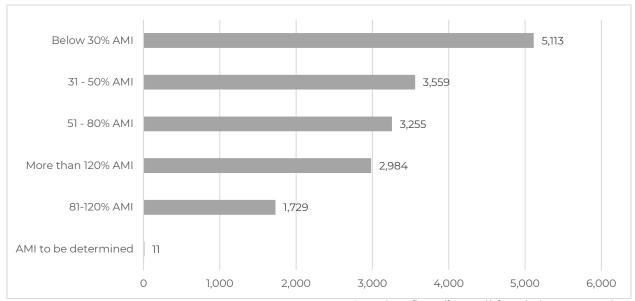


Table 3: Application Invitations: LMI, Seniors, and People with Disabilities

Activity	As of August 31
Total Invitations to Apply – HoAP	10,110
Low- to Moderate Income	8,947
(LMI) Invitations	
Below 30% AMI	4,077
31 – 50% AMI	2,687
51 – 80% AMI	2,183
Seniors Invitations	6,171
Below 30% AMI	2,955
31 – 50% AMI	1,867
51 – 80% AMI	1,349
People with Disabilities	4,892
Invitations	
Below 30% AMI	2,606
31 – 50% AMI	1,423
51 – 80% AMI	863





Racial Demographics

Figure 9: Submitted Surveys by Race - HoAP

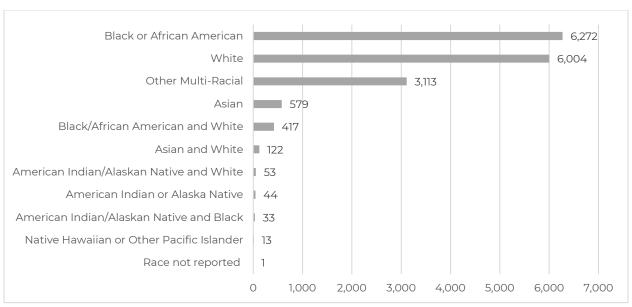
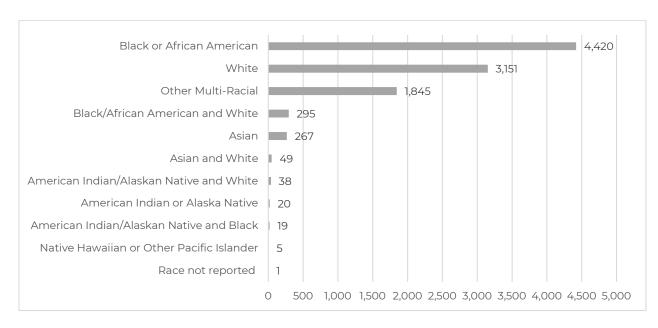


Figure 10: HoAP Application Invitations by Race



Ethnicity

Figure 11: Submitted Surveys by Ethnicity – HoAP

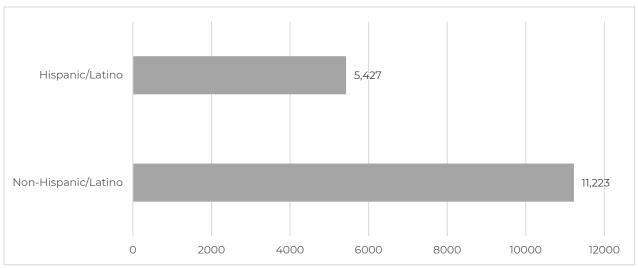
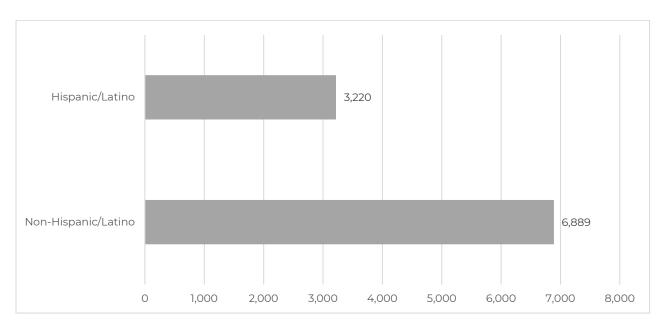


Figure 12: HoAP Application Invitations by Ethnicity





August 2020

Housing Resource Centers

In response to COVID-19, three of the City of Houston's HoAP program Housing Resource Centers (HRCs) have been permanently closed. The remaining HRC continues with its temporary suspended inperson consultation policy until further notice.

Table 4: Housing Resource Center (HRC) Activity (Last updated 03/22/2020.)

Activity	Previous Month (February)	Current Month (as of March 22)	YTD
Activities - All HRCs	<u> </u>		
Total activity	448	320	14,341
Applications	62	34	7,015
Surveys	11	1	2,422
Other Assistance	375	285	4,904
No Shows	28	18	1,445
Home visits/Transportation Services	0	0	14
Phone (Apps, Surveys, and Other)	0	0	4,604
Northeast HRC			·
Total activity	277	147	7,625
Applications	33	8	3,567
Surveys	9	0	1,693
Other Assistance	235	139	2,365
No Shows	13	3	689
Home visits/Transportation Services	0	0	5
Phone (Apps, Surveys, and Other)	0	0	18
Northwest HRC			
Total activity	34	31	1,162
Applications	9	10	628
Surveys	1	0	147
Other Assistance	24	21	387
No Shows	3	4	82
Home visits/Transportation Services	0	0	6
Phone (Apps, Surveys, and Other)	0	0	771
Southeast HRC			
Total activity	98	77	3,225
Applications	18	13	1,659
Surveys	1	1	435
Other Assistance	79	63	1,131
No Shows	9	7	251
Home visits/Transportation Services	0	0	0
Phone (Apps, Surveys, and Other)	0	0	702
Southwest HRC			
Total activity	39	65	2,329
Applications	2	3	1,161
Surveys	0	0	147
Other Assistance	37	62	1,021
No Shows	3	4	423
Home visits/Transportation Services	0	0	3
Phone (Apps, Surveys, and Other)	0	0	3,113

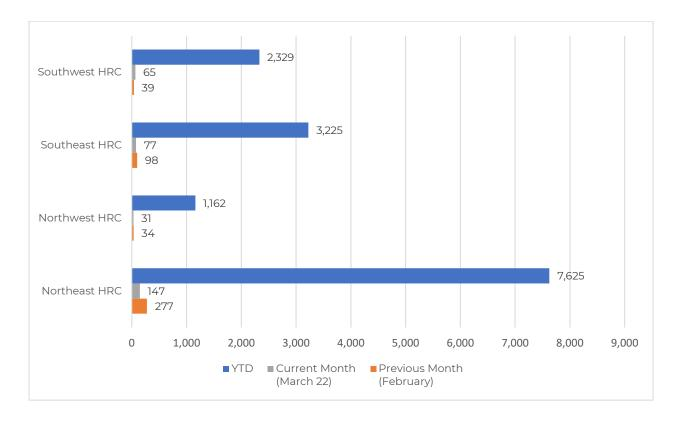


August 2020

Figure 13: Housing Resource Center (HRC) Activity

In response to COVID-19, three of the City of Houston's HoAP program Housing Resource Centers (HRCs) have been permanently closed. The remaining HRC continues with its temporary suspended inperson consultation policy until further notice.

Last updated 03/22/2020



August 2020

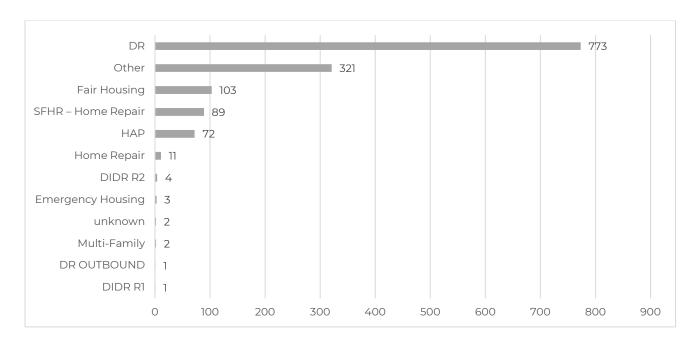
Call Center

Table 5: Call Center Activity

In August, team of 9 Customer Service Representatives took 773 inbound calls directly related to the Disaster Recovery Divisions, Homeowner Assistance Program (HoAP).

Activity	Previous Month (July)	Current month (as of August 31)	YTD	
Inbound Calls				
Calls Handled	1,802	1,382	49,693	
Outbound Calls	1	1	13,391	
Inbound Calls Handled + Outbound	1,803	1,383	63.084	

Figure 14: Call Center - Call inquires

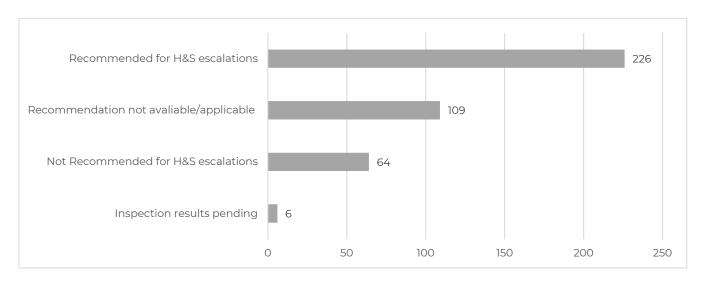


August 2020

Health and Safety Escalation Report

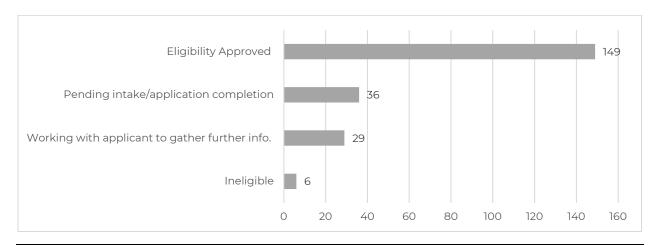
As of August 31, the Harvey Homeowner Assistance Program (HoAP) received a total of 409 possible health and safety escalation requests. 226 (55%) were recommended for health and safety escalations. 64 (16%) are not recommended for escalations.

Figure 15: Health and Safety Escalation Snapshot



Out of the 226 files recommended for health and safety escalation 149 (66%) are approved by the eligibility team and are progressing forward in the HoAP program. Eligibility is actively working with 29 (13%) applicants to gather further information for eligibility determination. An eligibility review deemed 6 (3%) applicants ineligible. 36 (16%) are pending intake/application completion.

Figure 16: Health & Safety Escalation Recommended

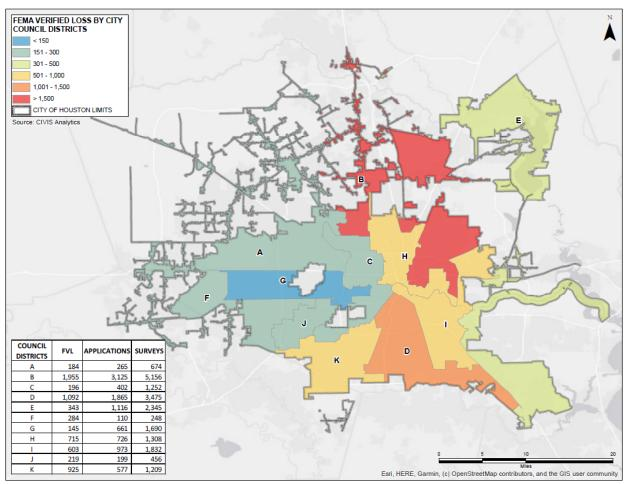




Appendix: Program Information by Districts

Survey data is reported for all surveys collected, including those not potentially eligible for HoAP, such as renters and landlords. Many people did not apply for, or were not granted, help from FEMA after Harvey. The Housing and Community Development published a more comprehensive needs assessment in October 2018 that takes into account social vulnerability. The needs assessment is available at https://recovery.houstontx.gov/transparency/

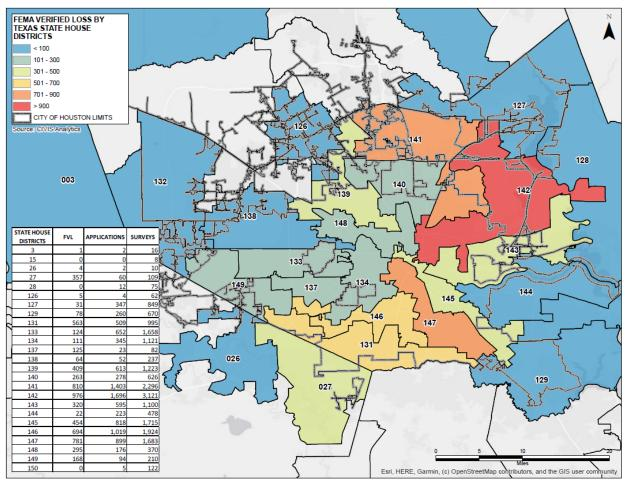
Figure 17: FEMA Verified Loss (FVL), Surveys, and Application Invitations by Houston City Council Districts





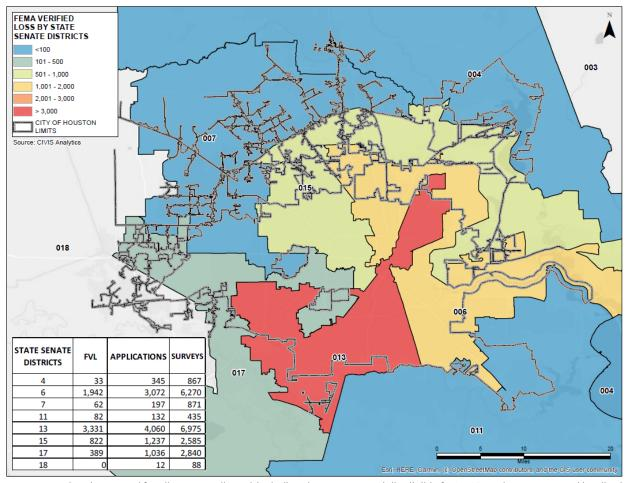
August 2020

Figure 18: FEMA Verified Loss (FVL), Surveys, and Application Invitations by Texas State House Districts



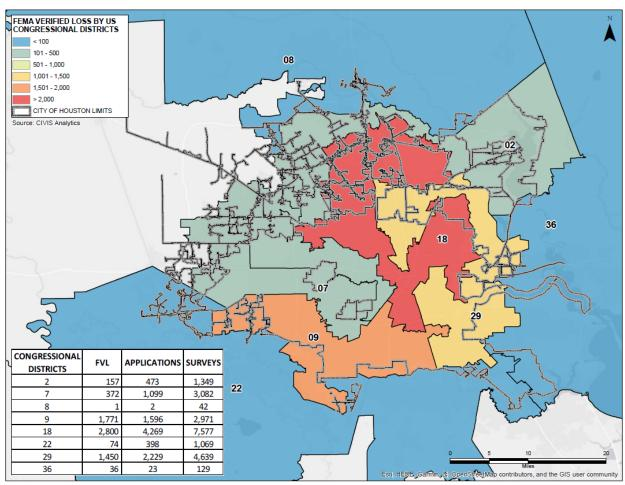
August 2020

Figure 19: FEMA Verified Loss (FVL), Surveys, and Application Invitations by Texas State Senate Districts



August 2020

Figure 20: FEMA Verified Loss (FVL), Surveys, and Application Invitations by US Congressional districts





August 2020



This report is produced by the Housing and Community Development Department and will be updated monthly throughout the life of the Homeowner Assistance Program.